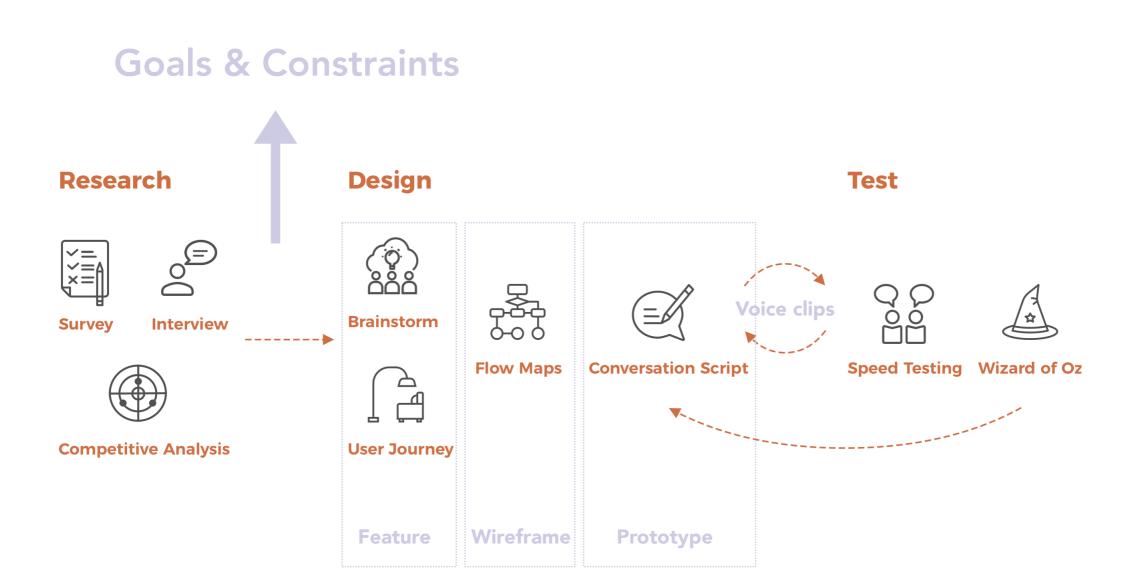


# Chattie

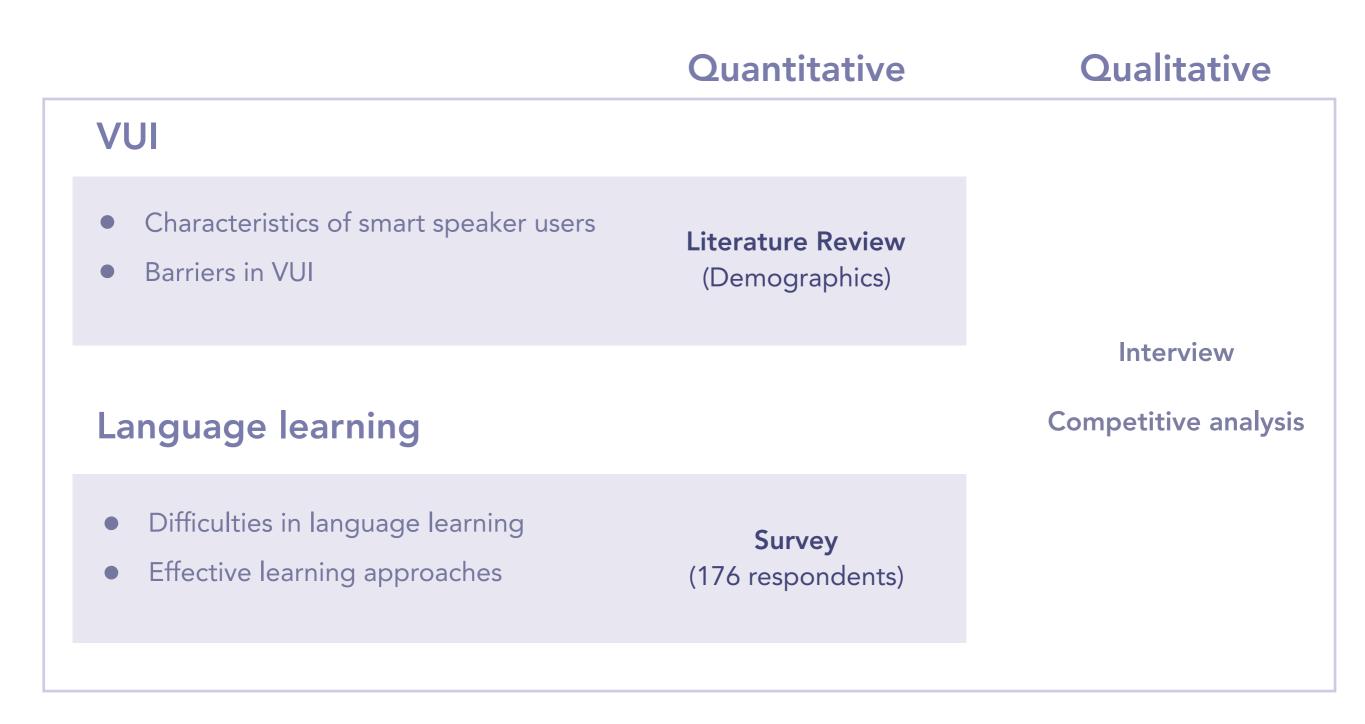
Voice App for practicing conversation in new languages

## **Process** is all about problem solving



## Research

## Select Research Methods



## **Major Findings**

### **Design Goals**

- Practice conversations that are useful in real-life scenarios.
- Expand vocabulary and phrases in oral language.

### **Design Constraints**

- People expect smart speakers are more intelligent than they actually are.
- Recollection is a pain in language learning.

## Goals and constraints reflected in **Persona**

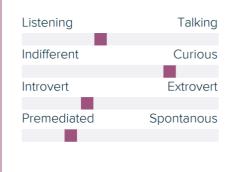
#### Clare



#### Age: 31

Work: Consultant Location: Ann Arbor, MI Education: Graduate level Mother Language: English

#### Personality



#### Goals

- Practice expressions that are useful in real-world conversation
- Improve pronunciation accuracy
- Expand vocabulary used in real-world conversation

#### Frustrations

- Know grammar, but make mistakes while speaking
- Forget words, expressions often
- Feel awkward to ask "stupid" questions
- Rarely have a chance to talk to native speakers

#### Bio

Clare has learnt French for a year. She took French classes to learn the grammer and some vocabulary. Now she got an chance for a three-month business travel to France. She is motivated to use the language she learnt to communicate with local people, and understand more of the culture.

However, she is scared of speaking the first time in a native environment. She is worried about her pronounciation and use of words. She wants to get prepared for conversations in some predictable occassions, such as ordering in a restaruant, chat about local sports. "I am always looking for opportunities to practice speaking with someone, then I get nervous about making mistakes in front people"

#### Motivation

#### Communication

Learn about another culture

Literatures/music/movies in the language

Simple interests in learning

#### Preferred Learning

Language Classes

Technology

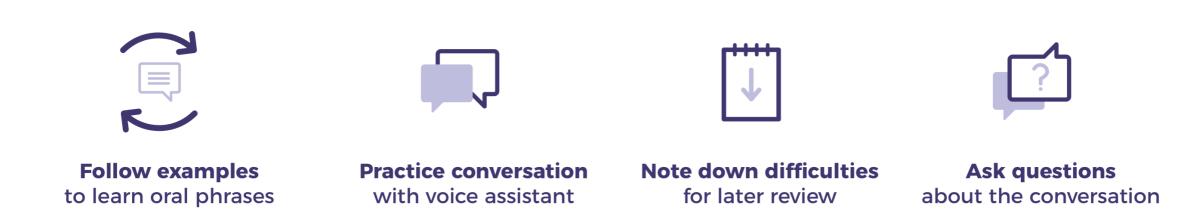
Language Circle

Self-teaching

#### Xtensio



## Brainstorm many, focus on a few



### **Design Goals**

- Practice conversations that are useful in real-life scenarios.
- Expand vocabulary and phrases in oral language.

#### **Design Constraints**

- People expect smart speakers are more intelligent than they actually are.
- Recollection is a pain in language learning

## Brainstorm many, focus on a few



**Follow examples** to learn oral phrases



Practice conversation with voice assistant



Note down difficulties for later review



Ask questions about the conversation





How to introduce the features in a conversation flow?

How to build Chattie's personality?

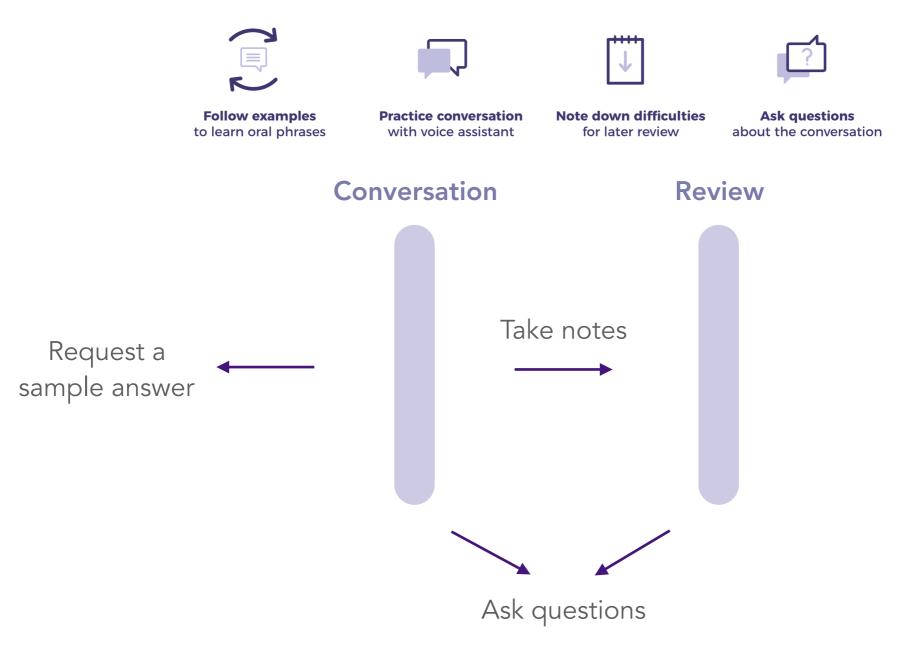
How to handle unexpected user response?

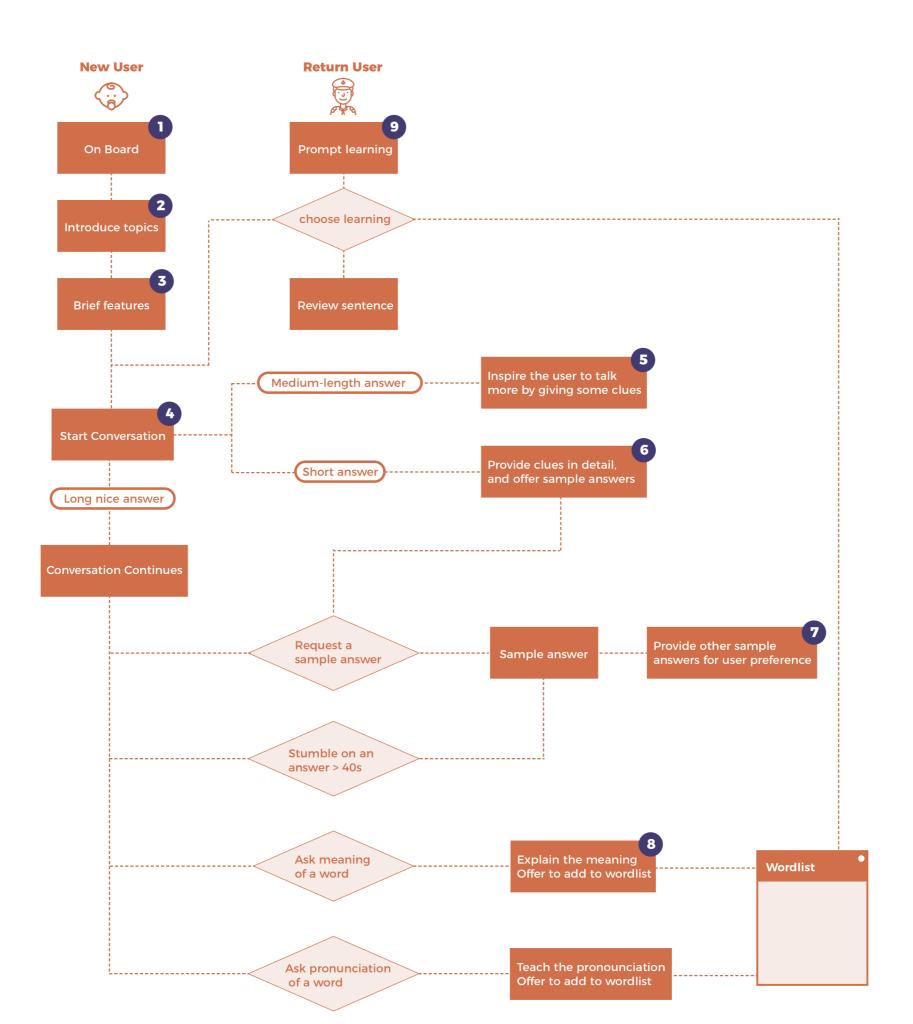
## How to introduce features in a conversation flow?

- 1. Reveal features on the go
- 2. Prompt options, no more than three
- 3. Test: how do you perceive the system structure?

How to introduce features in a conversation flow?

1. Reveal features on the go





### How to introduce features in a conversation flow?

### 1. Reveal features on the go

#### 2. Prompt options, no more than three

Nice to meet you, Amy! For conversation practice, we can talk about travel, food or transportation. You can also ask for more topics. Which topic would you like to talk about?

### 3. Test: how do you perceive the system structure

## Trusting and encouraging

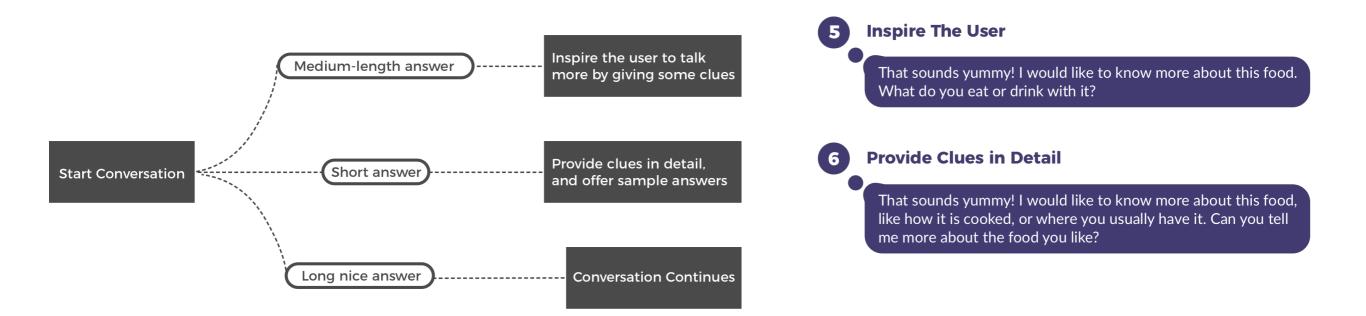
- 1. Interactivity: Ad-libs.
- 2. Learning feedback based on user response
- 3. Being helpful when user stumbles

1. Interactivity: Ad-libs.

That sounds yummy! I would like to know more about this food, like how it is cooked, or where you usually have it. Can you tell me more about the food you like?

- 2. Learning feedback based on user response
- 3. Being helpful when user stumbles

- 1. Interactivity: Ad-libs.
- 2. Learning feedback based on user response



### 3. Being helpful when user stumbles

- 1. Interactivity: Ad-libs.
- 2. Learning feedback based on user response
- 3. Being helpful when user stumbles
  - A reasonable pause
  - Offer explanation
  - Sample answers

### How to handle unexpected user response?

### 1. Provide alternative information.

I'm sorry, I can't provide this particular sample answer, but I can give you a different sample answer. Would you like that?

### 2. Guess ambiguous pronunciation, and correct user.

I think you meant cutlery. Cutlery means the tool used for eating or serving food. The cutlery used to eat soup is spoon. Do you want to add it to your word list for later practice?

## Future Work

- Gather data for fallbacks
- Accent correction



### **Research Method**

Survey, Interview, Competitive Analysis, Literature Review

### **Design Goal & Design Constraints**

- **Features**
- **Design Considerations** 
  - How to introduce the features in a conversation flow?
  - How to build Chattie's personality?
  - How to handle unexpected user response?